www.twrs.com Toll Free: 800.621.2777 Email: sales@twrs.com





Free-Air[®] Pumps

Reliable, Economical Air Sources for Airline Respirators.

Easy to operate and maintain, Bullard Free-Air® pumps offer a lowcost way to supply clean, breathable air to workers in contaminated environments. They are an economical air source when compressed air is not available and an inexpensive way to add breathing capacity when a compressed air source is at its maximum utilization.

Economical

Bullard Free-Air®pumps are efficient and economical. They are portable and can be moved quickly and easily from job site to job site. Plus, they require no expensive plumbing or installation. Bullard Free-Air®pumps are oil-less, so they do not produce carbon monoxide, oil vapor, or oil mist. Since Carbon Monoxide (CO) monitors, temperature alarms, airline filters, and complicated calibration equipment aren't necessary, Free-Air® pumps are frequently a more cost-effective alternative to compressed air.

Easy-To-Use

Bullard Free-Air®pumps are reliable and easy to use. They are available in both electric and air driven models. Electric models have low power requirements; simply plug in, set the proper air pressure, and go to work. The air-driven model is ideal for both general purpose and hazardous duty use. Used with optional extension hose kits, the breathable air inlet can be located up to 300 feet away from the pump.

Pump and Number of Workers

| Model | Cubic Feet Per Minute (CFM) | Number of Workers Wearing Hoods | Number of Workers Wearing Masks | Cooling Options |
|----------|-----------------------------------|------------------------------------|------------------------------------|---|
| ADP20 | 11-31 | 4 | б | Frigitron2000 (1 worker max) |
| EDP10 | 10 | 1 | 2 | None |
| EDP16TE | 16 | 2 | 4 | None |
| EDP16HAZ | 16 | 2 | 4 | None |
| EDP30 | 30 | 4 | б | Frigitron2000 (2 worker max) |
| EDP50 | 50 | 7 | 10 | None |
| ICE Pump | 8-11 | 1 | 1 | Frigitron2000 (1 worker max) |
| | | | | *AC1000 with Spectrum Series®- CF |

Thermal Overload Tips

- Always use 1/2" Connections
- Always use 1/2" Inner Diameter (ID) Hose
- Only use Cool Tubes when compatible
- Never exceed recommended operating pressures
- Always use a heavy-duty extension cord
- (10 or 12 American Wire Gauge (AWG), 20 amp is recommended)

Only

www.twrs.com Toll Free: 800.621.2777 Email: sales@twrs.com



ICE[®] Pump

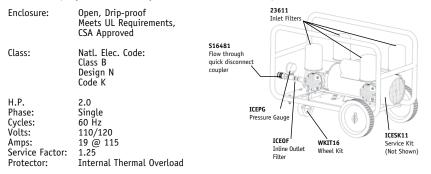
Electric-Driven Pumps - 8 cfm

ICEPUMP11 2HP Electric-Driven, Oil-Less Air Pump with drip-proof motor drive

- Portable with standard wheel kit and roll cage
 Supplies air to one hood-style or mask-style respirator
- - Provides 15°F+ (9.5°C+) of ambient cooled air, when used with Bullard's Frigitron2000
 - Inlet and Outlet filter cartridges
 - Intel and outlet intel carriages
 Liquid filled Pressure gauge (0-100 psig)
 - 6' Electrical cord and On/Off switch (Nema 5-20 Plug)
 - One $\frac{1}{2}$ Industrial Interchange (Hansen compatible)
 - quick-disconnect coupler
 - Pump Weight: 100 lbs (45KG).
 - Shipping Weight: 185 lbs (84KG).



ICE Pump (ICEPUMP11) Electrical Motor Specifications



ICEPUMP11 Replacement Parts

- 23611 Inlet Filter
 - Change every 500 hours or as required

Inline Outlet Filter, 90 micron

• One required for EDP10, EDP16TE/HAZ, ADP20; two required for EDP30 & EDP50





V50IN

V50EX

ICEOF

Remote inlet air hose kit, 50' (four needed per pump)

Remote extension air hose kit, 50' (five per inlet maximum)







🚾 Best Seller

www.twrs.com Toll Free: 800.621.2777 Email: sales@twrs.com



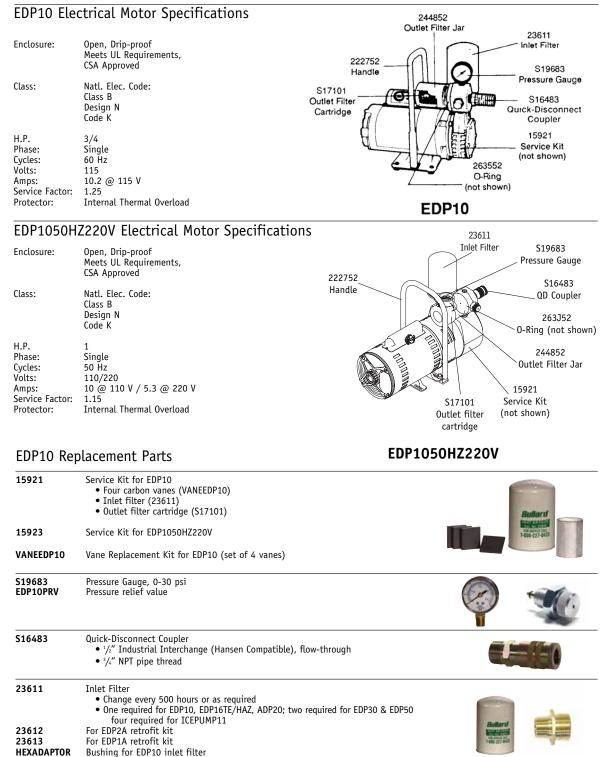


877-BULLARD (285-5273) • International calls +1-859-234-6616





Free-Air[®] **Pumps**



EHOUSE D **RENTALS & SUPPLIES**

www.twrs.com Toll Free: 800.621.2777 Email: sales@twrs.com



| EDP10 Re | eplacement Parts | | 1 |
|----------|--|-----------------------|--------|
| 244852 | Outlet Filter Jar | | |
| INLINE10 | Replacement Inline Filter Assembly for remote re-locating of outlet | | 1 |
| 263552 | Outlet Filter Assembly O-Ring | 0 | |
| \$17101 | Outlet Filter • Carbofine (change every 200 hours or as required) • One required for EDP10, EDP16TE/HAZ, ADP20; four required for EDP30; eight required for EDP50 | | |
| 222752 | Carrying Handle | | A i r |
| \$17931 | Cleaning Solvent, 14 oz. Aerosol Can | Balling | Qu |
| V22 | Quick-Disconnect Coupler Adapter • Converts pump's quick-disconnect coupler to double 3/s" female NPT | | alit |
| V23 | Quick-Disconnect Adapter • Converts pump's quick-disconnect coupler to single 3/s" female NPT | and the second second | y a |
| V24 | Quick-Disconnect Coupler Splitter/Adapter • Converts pump's quick-disconnect coupler to double 1/2" Industrial Interchange female couplers (one flow-through, one shut-off) | | n d F |
| V50EX | Remote Extension Hose Kit • 50-ft. length • Connects to V50IN to extend length • Maximum five per pump • 1 ¹ / ₂ " ID | | :iltra |
| V50IN | Remote Inlet Air Hose Kit • 50-ft. length • Connects to pump for remote location of inlet filter • Maximum one per pump • 1 ¹ / ₂ " ID | | tion |
| V50INF | Remote Inlet Air Hose Fittings Kit | 80140000 | |
| НМ | Run Hour Meter-Field Conversion Kit | | |



www.twrs.com Toll Free: 800.621.2777 Email: sales@twrs.com



Free-Air[®] **Pumps**

Electric-Driven Pumps - 16 cfm

EDP16TE Two- to Three-Person Pump

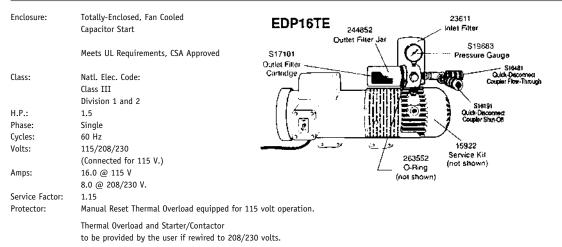
- 1 ¹/₂ HP electric-driven, oil-less air pump with totally
- enclosed fan-cooled motor drive (TFEC) • Supplies air to two hood-style or three half- or
- full-face mask airline respirators
- Inlet and outlet filter cartridges
- Pressure gauge (0-30 psig)
- Electrical cord and On/Off switch
- Two 1/2" Industrial Interchange (Hansen compatible)
- quick-disconnect couplersShipping Weight: 100 lbs (45KG)
- Shipping weight: 100 lbs (45KG


EDP16TE60HZ220V Same as EDP16TE wired for 220V, 60Hz

- EDP16TEW EDP16TE pump with wheel kit
- WKIT16 Wheel Kit for EDP16 Pump, Field Conversion

EDP16TE Electrical Motor Specifications







www.bullard.com

NTALS & SUPPLIES

www.twrs.com Toll Free: 800.621.2777 Email: sales@twrs.com



Free-Air[®] **Pumps**

EDP16HAZ

EDP16HAZ

- Two-to-Three-Person Hazardous Duty Pump (Not Pictured) 1¹/₂ HP electric-driven, oil-less air pump with hazardous-duty motor (Explosion Proof)

 - Supplies air to two hood-style or three half- or full-face mask airline respirators
 - Inlet and outlet filter cartridges
 - Pressure gauge (0-30 psig)
 - Starter/contactor to be supplied by user
 - Two 1/2" Industrial Interchange (Hansen compatible)
 - Quick-Disconnect couplers
- Shipping Weight: 100 lbs (45KG).

EDP16HAZW With Wheels for ease of mobility

EDP16HAZ Electrical Motor Specifications

| Enclosure: | Hazardous Duty | | |
|-------------------|---|---------------------------------|--|
| | Meets UL Requirements, CSA Approved | EDP16HAZ 244652 | 23613 inNet filter |
| Class: | National Electric Code: Class I, Group D, Div. 1 & 2 Class II, Group F, Div. 1 & 2 Class II, Group G, Div. 1 & 2 Class III, Division 1 & 2< | S17101 Outfel filler jar | S19663 pressure gauge 0-30 psg S16481 quick disconnect flow through type coupler |
| H.P.: Phase: | 1.5 Three 60 Hz | | S16191 Quick disconnect coupler shui-off type |
| Cycles: Volts: | 230-460 | | 15922 |
| Amps: | 5.0 @ 230 V 2.5 @ 460 V | 263552 O-Ring (not shown) | Service Kit (not shown) |
| Service Factor: | 1.0 | 1 | |
| Protector: | Thermal Overload and Starter/Contactor to be prov | rided by the user. | |
| EDP16HAZ | Z/EDP16TE Replacement Parts | | |
| 15022 | Service Kit | | |

| 15922 | Service Kit • Four carbon vanes (VANE1620) • 23611 inlet filter • S17101 outlet filter cartridge | Restard Hearson + Barson Hearson |
|----------|---|--|
| VANE1620 | Pressure Gauge, 0-30 psi | |
| S19683 | Pressure Gauge, 0-30 psi | |

Ť





Free-Air[®] **Pumps**

| INLINE16 | Replacement Inline Filter Assembly for remote re-locating of outlet | |
|----------|--|--|
| | | |
| 516191 | Quick-Disconnect Coupler • '/<'' Industrial Interchange (Hansen compatible), shut-off • '/<'' NPT Pipe Thread • Red Band | |
| S16481 | Quick-Disconnect Coupler • 1/2" Industrial Interchange (Hansen compatible), flow-through • 3/s" NPT Pipe Thread • Green Band | |
| 23611 | Inlet Filter Change every 500 hours or as required One required for EDP10, EDP16TE/HAZ, ADP20; two required for EDP30 & EDP50, four required for ICEPUMP11 | Buttard Herer called 1 600 527 400 |
| 244852 | Outlet Filter Jar | |
| 263552 | Outlet Filter Assembly O-Ring | 0 |
| S17101 | Outlet Filter • Carbofine (change every 200 hours or as required) • One required for EDP10, EDP16TE/HAZ, ADP20; four required for EDP30; eight required for EDP50 | |
| \$17931 | Cleaning Solvent, 14 oz. Aerosol Can | |

www.twrs.com Toll Free: 800.621.2777 Email: sales@twrs.com



| V22 | Quick-Disconnect Coupler Adapter • Converts pump's quick-disconnect coupler to double ³ / ₈ " Female NPT | |
|-------|--|--|
| /23 | Quick-Disconnect Adapter • Converts pump's quick-disconnect coupler to single ³ / ₆ " Female NPT | |
| V24 | Quick-Disconnect Coupler Splitter/Adapter • Converts pump's quick-disconnect coupler to double '/2" Industrial Interchange female couplers (one flow through, one shut-off) | |
| V50EX | Remote Extension Hose Kit • 50-ft. length • Connects to V50IN to extend length • Maximum five per pump • 1 ¹ / ₂ " ID | |
| V50IN | Remote Inlet Air Hose Kit • 50-ft. length • Connects to pump for remote location of inlet filter • Maximum one per pump • 1 ¹ / ₂ " ID | |
| | | |

877-BULLARD (285-5273) • International calls +1-859-234-6616

www.twrs.com Toll Free: 800.621.2777 Email: sales@twrs.com



Free-Air[®] Pumps

Electric-Driven Pumps - 30 cfm

- Electric Driven, Oil-less Air Pump
 - All motors are open drip-proof
 - Supplies air to:
 - Four hood-style; or
 - Six half- or full-face mask airline respirators; or
 - Two hood-style respirators equipped with FRIGITRON climate control devices.
 - Respirators must be approved to operate on 30 psig or less
 - Shipped complete with inlet and outlet filter cartridges, pressure gauges, pressure relief valves and one air supply hose Quick-Disconnect pod with six 1/2" Industrial Interchange (Hansen compatible) quick-disconnect couplers
 - Three phase motors come standard with protective reversing starters to prevent running backwards
 - Shipping weight: 292 lbs (132KG).



NOTE: EDP30 pumps are custom built to your specifications. Contact Bullard Customer Service for lead time information

| EDP30A208 | Single Phase 5 HP Motor, 208 Volt |
|-----------|---|
| EDP30A230 | Single Phase 5 HP Motor, 230 Volt |
| EDP30B208 | Three Phase 5 HP Motor, Reversing Starter, 208 Volt |
| EDP30B230 | Three Phase 5 HP Motor, Reversing Starter, 230 Volt |

| EDP30B460 | Three Phase 5 HP Motor, Reversing Starter, 460 Volt |
|-----------|---|
| EDP30B230 | Three Phase 5 HP Motor, Reversing Starter, 230 Volt |

EDP30C230Three Phase 7.5 HP Motor, Reversing Starter, 230 VoltEDP30C460Three Phase 7.5 HP Motor, Reversing Starter, 460 Volt

Electric-Driven Pumps - 50 cfm

Electric Driven, Oil-less Air Pump

- All motors are open drip-proof
- Supplies air to:
 - Seven hood-style; or
- Ten half- or full-face mask airline respirators
- Respirators must be approved to operate on 15 psig or less
- Shipped complete with inlet and outlet filter cartridges, pressure gauges, pressure relief valves and two air supply hose quick-disconnect pods with six 1/2" Industrial Interchange (Hansen compatible) Quick-Disconnect couplers
- Three phase motors come standard with protective reversing starters to prevent running backwards.
- Shipping weight: 317 lbs (144KG).

NOTE: EDP50 pumps are custom built to your specifications. Contact Bullard Customer Service for lead time information.



| EDP50A208 EDP50A230 | Single Phase 5 HP Motor, 208 Volt Single Phase 5 HP Motor, 230 Volt | |
|-------------------------------------|---|--|
| EDP50B208 EDP50B230 EDP50B460 | Three Phase 5 HP Motor, Reversing Starter, 208 Volt Three Phase 5 HP Motor, Reversing Starter, 230 Volt Three Phase 5 HP Motor, Reversing Starter, 460 Volt | |
| EDP50C208 EDP50C230 EDP50C460 | Three Phase 7.5 HP Motor, Reversing Starter, 208 Volt Three Phase 7.5 HP Motor, Reversing Starter, 230 Volt Three Phase 7.5 HP Motor, Reversing Starter, 460 Volt | |







877-BULLARD (285-5273) • International calls +1-859-234-6616





Free-Air[®] Pumps EDP30 and EDP50 Replacement Parts S19683 Pressure Gauge, 0-30 psi • For EDP30 and EDP50 pod S19688 Pressure Gauge, 0-60 psi • For EDP30 and EDP50 manifold S2084 EDP30 Drive Belt (Matched Pair) S2089 Kamlok Adapter (Pod) • 1 1/4" ID aluminum S2090 Kamlok Coupler (Manifold) • 1 1/4" ID aluminum 15924 Service Kit • Four carbon vanes • Two bearings • Two cover gaskets





| EDP30 a | nd EDP50 Replacement Parts | | Re |
|---------|--|---|--------|
| 23611 | Inlet Filter Change every 500 hours or as required One required for EDP10, EDP16TE/HAZ, and ADP20; two required for EDP30 & EDP50 | Butterst Butterst Butterst Stanzer Stanzer Stanzer | |
| 244852 | Outlet Filter Jar | | |
| 263552 | Outlet Filter Assembly O-Ring | 0 | |
| 517101 | Outlet Filter • Carbofine (change every 200 hours or as required) • One required for EDP10, EDP16TE/HAZ, ADP20; four required for EDP30; eight required for EDP50 | | A i r |
| 517931 | Cleaning Solvent, 14 oz. Aerosol Can | CALL | Qualit |
| V22 | Quick-Disconnect Coupler Adapter • Converts pump's quick-disconnect coupler to double ³ / ₆ " Female NPT | | y and |
| V23 | Quick-Disconnect Adapter • Converts pump's quick-disconnect coupler to single 3/6" Female NPT | Alternative and | Fil |
| V24 | Quick-Disconnect Coupler Splitter/Adapter • Converts pump's quick-disconnect coupler to double '/2" Industrial Interchange female couplers (one flow through, one shut-off) | | trati |
| V50EX | Remote Extension Hose Kit • 50-ft. length • Connects to V50IN to extend length • Maximum five per pump • 1 1'/2" ID | | 0 11 |
| V50IN | Remote Inlet Air Hose Kit • 50-ft. length • Connects to pump for remote location of inlet filter • Maximum one per pump • 1 ¹ / ₂ " ID | STURE ST | |



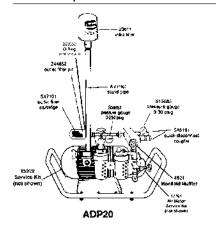


Free-Air[®] Pumps

ADP20

- Air-Driven, Oil-Less Air Pump
 - Supplies air to four hood-style respirators or
 - six half- or full-face mask respirators • 30 cfm at 5 psi with minimum 85 cfm at 95 psi incoming
 - drive air pressure
 - Intrinsically safe
 - Pressure gauge (0-30 psig)
 - Two 1/2" Industrial Interchange (Hansen compatible)
 - quick-disconnect couplers • Shipping Weight: 100 lbs (45KG).

ADP20 Replacement Parts



ADP20 I

| Replacement Parts | | |
|--|--|--|
| Service Kit for Air Motor • Four carbon vanes • Two motor bearings • Four vane springs • Seal • Two body gaskets • Two push pins • End cap gasket • O-ring | | |

LUBREG

17761

Lubricator Regulator

ADP20 Replacement Parts

S09853

Pressure Gauge, 0-200 PSI













| ADP20 Re | eplacement Parts | | 1 |
|----------|---|---|-----|
| 15922 | Service Kit for Pump • Four carbon vanes (VANE1620) • Inlet filter (23611) • Outlet filter cartridge (S17101) | | |
| /ANE1620 | Pressure Gauge, 0-30 psi | | |
| 4621 | ADP20 Manifold Muffler | | |
| 21052 | Conversion Kit • Conversion components - ADP16 or ADP3CA to ADP20 | | |
| 519683 | Pressure Gauge, 0-30 psi | | |
| 516191 | Quick-Disconnect Coupler • 1/2" Industrial Interchange (Hansen compatible), shut-off • 3/6" NPT Pipe Thread | | , c |
| 23611 | Inlet Filter • Change every 500 hours or as required • One required for EDP10, EDP16TE/HAZ, ADP20; two required for EDP30 & EDP50, Four required for ICEPUMP11 | Similar of Biotechnical - sail grif Gai | |
| 244852 | Outlet Filter Jar | | |
| 263552 | Outlet Filter Assembly O-Ring | 0 | |
| 517101 | Outlet Filter • Carbofine (change every 200 hours or as required) • One required for EDP10, EDP16TE/HAZ, ADP20; 4 required for EDP30; eight required for EDP50 | | |





Free-Air[®] Pumps

| 517931 | Cleaning Solvent, 14 oz. Aerosol Can | CRAEF |
|--------|--|-------------------|
| V22 | Quick-Disconnect Coupler Adapter • Converts pump's quick-disconnect coupler to double ³ /s" female NPT | |
| V23 | Quick-Disconnect Adapter • Converts pump's quick-disconnect coupler to single 3/6" female NPT | The second second |
| V24 | Quick-Disconnect Coupler Splitter/Adapter • Converts pump's quick-disconnect coupler to double 1/2" Industrial Interchange female couplers (one flow through, one shut-off) | |
| V50EX | Remote Extension Hose Kit • 50-ft. length • Connects to V50IN to extend length • Maximum five per pump • 1 1/2" ID | |
| V50IN | Remote Inlet Air Hose Kit • 50-ft. length • Connects to pump for remote location of inlet filter • Maximum one per pump • 1 '/2" ID | |